

the strongest block-to-grid

connections in the SRW industry. Its gravel filled cores create vertical "stone columns" to create a multi-point interlock for a more uniform block-to-grid connection. This unique and patented block design is changing the SRW industry — its 54 lb. unit weight beats all other block systems for strength, performance, freight efficiencies and ease of construction.

www.rockwoodwalls.com

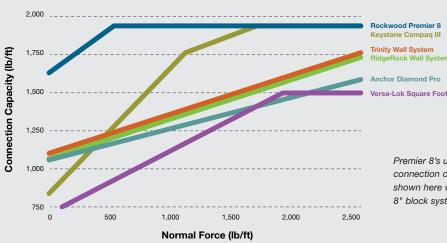






Premier 8

Connection Capacity w/SG200*



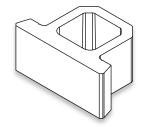
*LTDS (Long Term Design Strength) of Strata SG200 is 1,919 lbs/ft.

Premier 8[™] Block

Unit specifications, availability, color, and fascia options vary by manufacturer. Please contact your nearest Rockwood manufacturer or dealer for more information.

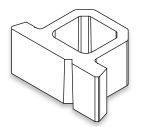
Premier 8's unmatched

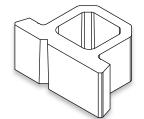
connection capacity is shown here with competing 8" block systems.



Straight Split Size: 18" W x 12" D x 8" H

Weight: 54 lbs.





Colonial Split Size: 18" W x 12" D x 8" H

Weight: 54 lbs.

Pound for pound, Premier 8 is unlike any other SRW block...

Premier 8's revolutionary block design makes it the most efficient 1 sq. ft. SRW block ever. It's incredibly lightweight but capable of creating high performance retaining walls of any height. Its large, straight-through cores fill easily and quickly.

- 54 lb. each means less installer fatigue
- · Easy to handle, builds very fast
- An unequaled 864 sq. ft. per truck load
- No cumbersome/expensive pins or clips
- 4 x 2" anchor bar creates an automatic 1" setback
- Incredible geogrid connection strength
- Straight or Colonial spilt face options
- Capable of tight radius turns

*Connection strength data sourced from individual manufacturers published data.



325 Alliance Place NE Rochester, MN 55906

toll free

888.288.4045

phone

507.529.2871

507.529.2879

www.rockwoodwalls.com

Available at:



